

Steel Multi-Beam Bridges



HISTORIC BRIDGE #00879 STATE HIGHWAY 45 SEBASTIAN COUNTY STEEL MULTI-BEAM

CROSSES - CEDAR CREEK

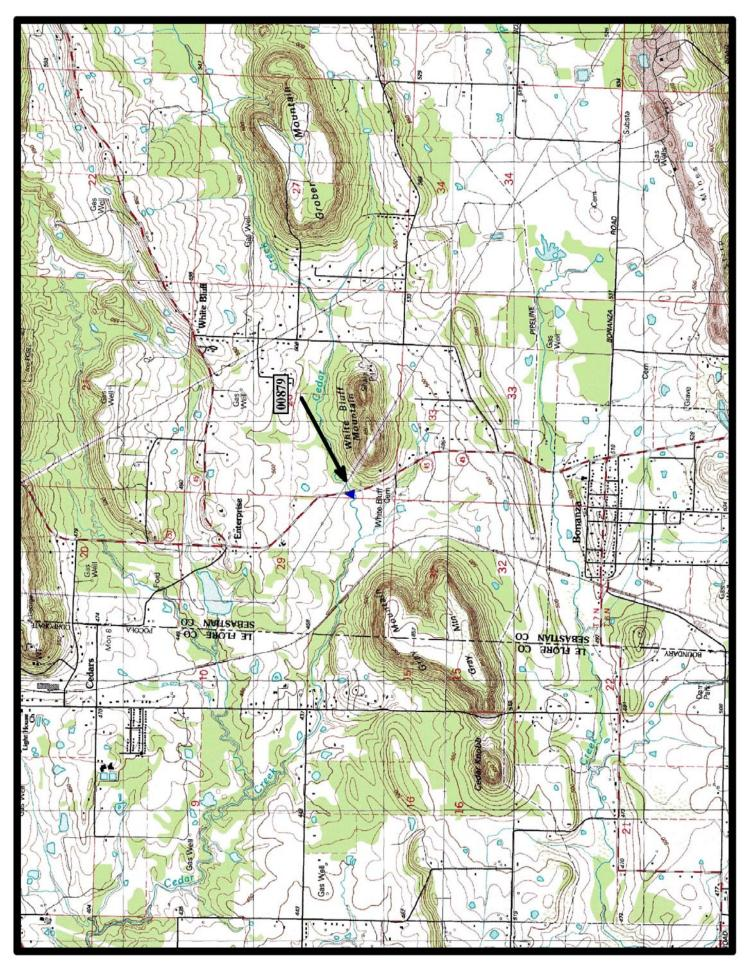
DATE OF CONSTRUCTION – 1942

**BUILDER - WORKS PROGRESS ADMINISTRATION (WPA)** 

HISTORIC BRIDGE INVENTORY DATE - 2010 SHPO NUMBER –

HAER NUMBER -

**DATE LISTED ON NATIONAL REGISTER - LAT./LONG. 35:15:24.54, -94:25:26.95** 





HISTORIC BRIDGE #02199 STATE HIGHWAY 365 PULASKI COUNTY

STEEL MULTI-BEAM

**CROSSES - PARKWAY DRIVE** 

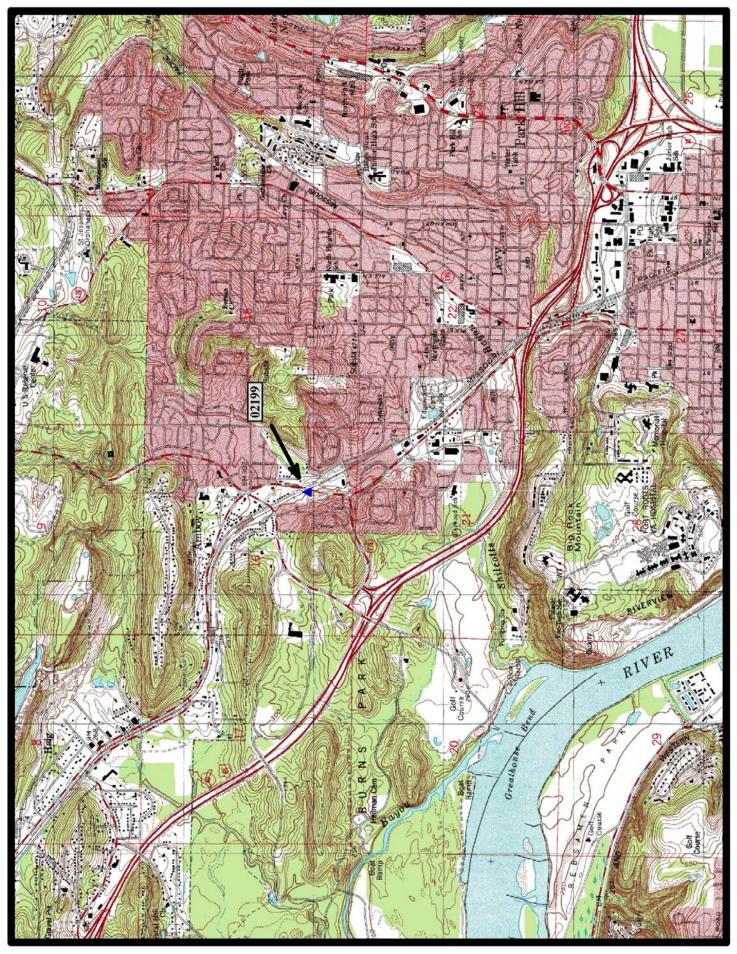
DATE OF CONSTRUCTION – 1941

Builder-J. P. McNulty, Pine Bluff, AR

HISTORIC BRIDGE INVENTORY DATE - 1995 SHPO NUMBER - PU4777

HAER NUMBER -

DATE LISTED ON NATIONAL REGISTER - 5/18/1995 LAT./LONG. 34:48:05.07, -92:17:30.03





HISTORIC BRIDGE #02224 STATE HIGHWAY 45 SEBASTIAN COUNTY

STEEL MULTI-BEAM

CROSSES - HACKETT CREEK

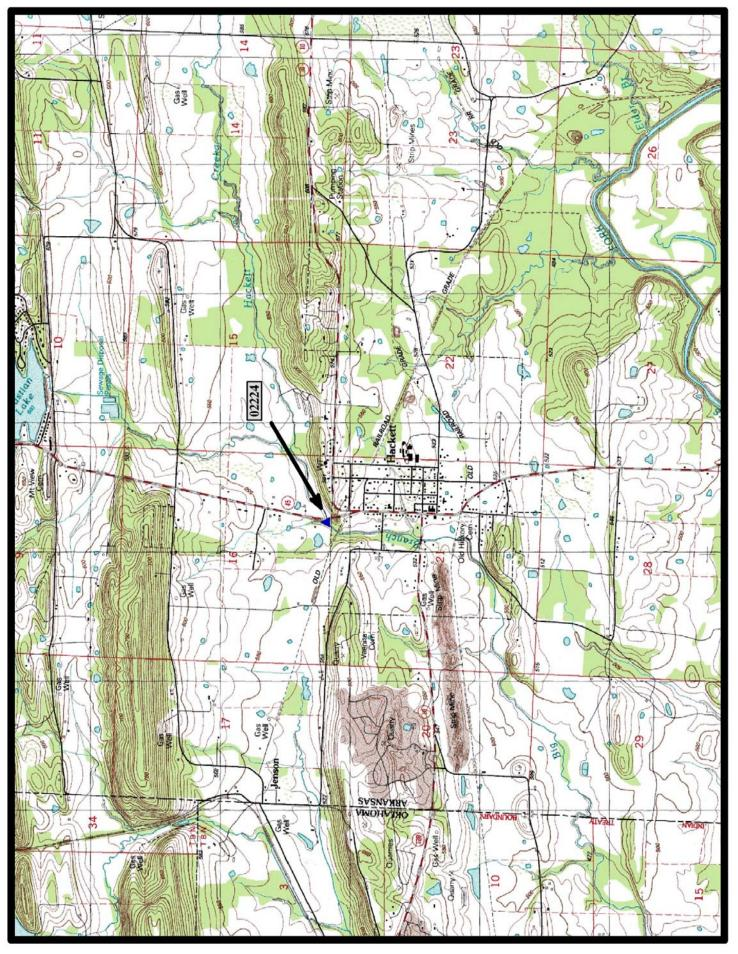
DATE OF CONSTRUCTION – 1941

**BUILDER - WORKS PROGRESS ADMINISTRATION (WPA)** 

HISTORIC BRIDGE INVENTORY DATE - 1995 SHPO NUMBER - SB0453

HAER NUMBER -

DATE LISTED ON NATIONAL REGISTER - 5/5/1995 LAT./LONG. 35:11:35.44, -94:24:51.63





HISTORIC BRIDGE #10947 COUNTY ROAD 814 CARROLL COUNTY

STEEL MULTI-BEAM

CROSSES - DRY CREEK

DATE OF CONSTRUCTION – 1940

**BUILDER - WORKS PROGRESS ADMINISTRATION (WPA)** 

HISTORIC BRIDGE INVENTORY DATE - 2010 SHPO Number - CR2053

HAER NUMBER -

DATE LISTED ON NATIONAL REGISTER - LAT./LONG. 36:23:05.71, -93:19:35.05

